

# CHESTNUT COLLECTION

TOWNHOUSES





### NTRODUCTION

# A HOME FOR ALL SEASONS

Jordanhill Park is a truly unique development that gives the best of city living.

Set in acres of beautiful parkland, and just a stone's throw from Glasgow city centre, this historic site is the perfect place for life to flow in an environment that will continue to grow.



Designed by award-winning architects 7N, Jordanhill Park will maintain the Edwardian look and feel of the local community while offering a wide choice of contemporary homes.


Its neo-classical entrance lobby, reminiscent of large residential buildings in New York of the same period, will create a wonderfully elegant entrance

"Jordanhill Park will retain its woodland setting, with around a third of the development remaining as open space that protects the site's historic parkland."

At the heart of the development is the striking B-listed David Stow building, which is being converted into luxury apartments created from its former teaching spaces.

while its design around two central courtyards, will deliver superb views of the surrounding landscape and beyond.

New public paths, cycle ways and children's play areas will complement the innovative design of the development.







Enjoying clever design features and situated in parkland close to the urban attractions of Glasgow's sought-after West End, Jordanhill Park has something to offer everyone.

The development is within reach of many cosmopolitan cafes, restaurants and

Families are also catered for, with numerous primary and secondary schools in the vicinity, including some of Glasgow's highly desirable private schools. Several of the city's most popular parks, such as Victoria Park, are nearby, providing an abundance of entertainment for little ones and opportunities to enjoy the outdoors.

# "Close to the urban attractions of Glasgow's sought-after West End, Jordanhill Park has something to offer everyone."

bars while the city centre is also in close proximity for those who wish to explore Glasgow's many art galleries, museums, parks and renowned retail offering. Glasgow's Buchanan Street, known as the Style Mile, is ranked as being amongst the UK's top shopping locations.

Jordanhill Park is within walking distance of the train stations and bus routes whilst also being close to major road networks, providing ease of access for commuters and leisure enthusiasts alike. LIFESTYL

# LIFE AT JORDANHILL PARK

# BRINGING THE **OUTDOORS IN**

The wonderful green space of the Jordanhill parkland provides the inspiration for the unique and stylish of balance and is the perfect place to interiors found in every Jordanhill Park home.

Our bespoke combination of open plan living and selective use of natural materials reinforces connections to the leafy surroundings, whilst also providing an impressive space that's sure to compliment modern day life.

Jordanhill Park has been thoughtfully designed to encourage a natural life













JORDANHIII PARK

# CHESTNUT COLLECTION

Townhouses





JORDANHILL PARK

# CHESTNUT COLLECTION

Townhouses

### Baird

129 / 130 / 132 / 133 / 138 / 144 / 147 / 149 / 156 / 162

### Clancey Mid

128 / 137 / 139 / 141 / 146 / 148 / 153 / 155 / 161 / 164

### Clancey End

134 / 150 / 165

### Elder Mid

131 / 136 / 140 / 142 / 145 / 152 / 154 / 157 / 160 / 163

### Elder End

408

### Rankine

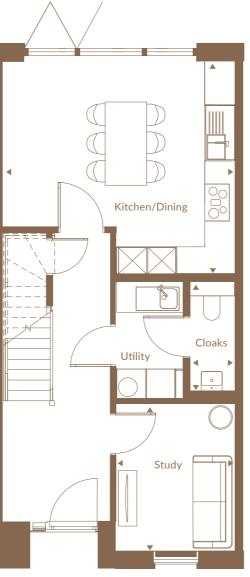
135 / 143 / 151 / 158 / 159 / 407



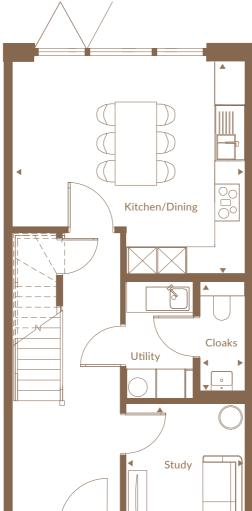
## BAIRD

Four bed townhouse 129 / 130 / 132 / 133 / 138 / 144 / 147 / 149 / 156 / 162

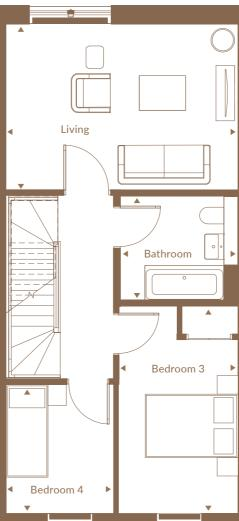
Total Sqft - 1701 sqft



Kitchen/Dining	5.0m x 4.6m	16.5" x 15.2"
Study	3.1m x 2.5m	10.1" x 8.2"
Cloaks	2.3m x 0.9m	7.5" x 3.0"
Jtility	2.5m x 1.4m	8.4" x 4.9"







5.0m x 3.6m

4.4m x 2.5m

2.7m x 2.3m

2.5m x 2.2m

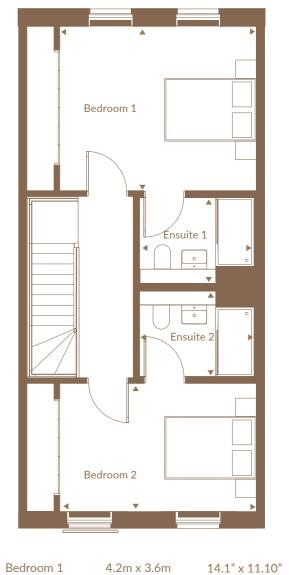
16.5" x 11.10"

14.4" x 8.2"

8.9" x 7.8"

8.4" x 7.4"

Bedroom 1	4.2m x 3.6m
En-suite 1	2.5m x 1.9m
Bedroom 2	4.8m x 2.7m
En-suite 2	2.5m x 1.8m



8.4" x 6.1"

15.8" x 8.9"

8.4" x 5.9"

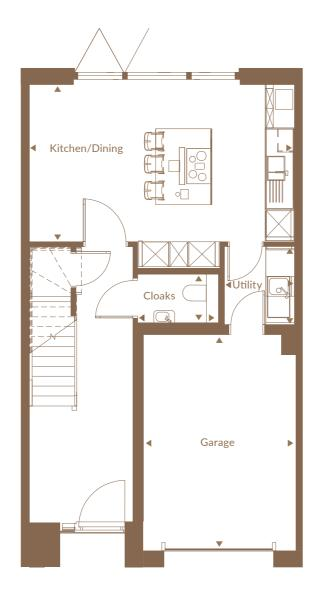
(81-91) B		92
(69-80) C		
(55-68)		
(39-54)		
(21-38)		
(1-20)	G	
Not energy efficient - higher running costs	_	



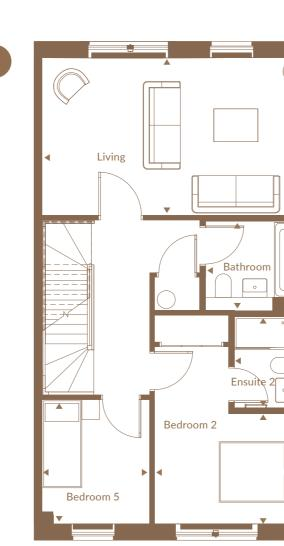
# **CLANCEY MID**

Five bed townhouse
128 / 137 / 139 / 141 / 146 /
148 / 153 / 155 / 161 / 164

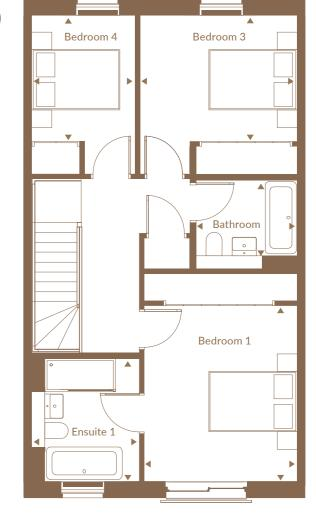
Total Sqft - 1845 sqft



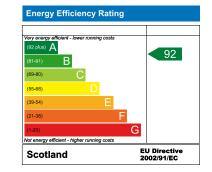
Kitchen/Dining	6.0m x 3.5m	19.9" x 11.5"
Jtility	1.7m x 1.5m	5.2" x 4.9"
Cloaks	1.8m x 1m	6.0" x 3.3"
Garage	4.9m x 3.5m	16.1" x 11.5"



Living	6.0m x 3.5m	19.9" x 11.4"
Bedroom 2	2.5m x 3.4m	8.2" x 11.1"
Ensuite 2	1.6m x 2m	5.2" x 6.6"
Bedroom 5	2.8m x 2.4m	9.2" x 7.9"
Bathroom	1.9m x 2.2m	6.2" x 7.2"
		7.2 7.7.7



Bedroom 1	4.0m x 3.4m	13.1" x 11.2"
Ensuite 1	2.4m x 2.7m	7.9" x 8.9"
Bedroom 3	3.5m x 2.8m	11.5" x 9.2"
Bedroom 4	2.3m x 2.8m	7.6" x 9.2"
Bathroom	1.7m x 2.2m	5.6" x 7.2"

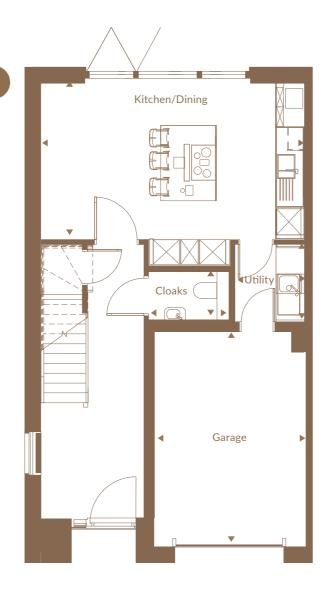




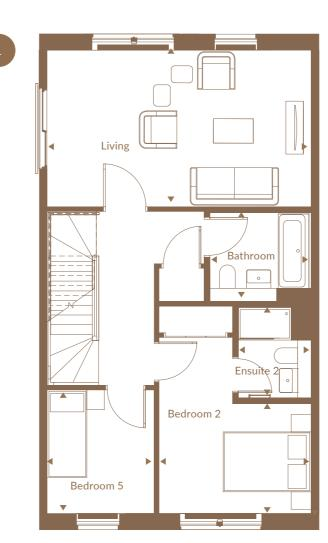
# **CLANCEY END**

Five bed townhouse 134 / 150 / 165

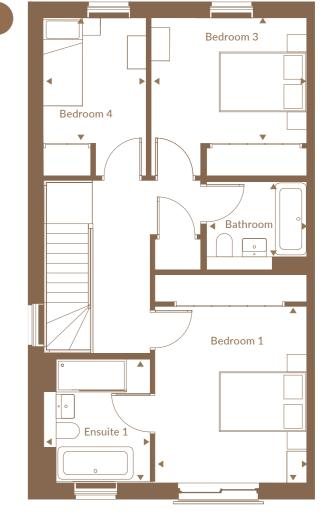
Total Sqft - 1845 sqft



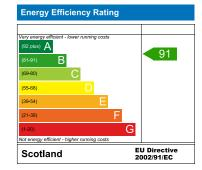
Kitchen/Dining	6.0m x 3.5m	19.9" x 11.5"
Jtility	1.7m x 1.5m	5.2" x 4.9"
Cloaks	1.8m x 1m	6.0" x 3.3"
Garage	4.9m x 3.4m	16.1" x 11.2"



Living	6.0m x 3.5m	19.9" x 11.4"
Bedroom 2	2.5m x 3.4m	8.2" x 11.1"
Ensuite 2	1.6m x 2m	5.2" x 6.6"
Bedroom 5	2.8m x 2.4m	9.2" x 7.9"
Bathroom	2m x 2.2m	6.6" x 7.2"



Bedroom 1	4.0m x 3.4m	13.1" x 11.2"
Ensuite 1	2.4m x 2.7m	7.9" x 8.9"
Bedroom 3	3.5m x 2.8m	11.5" x 9.2"
Bedroom 4	2.3m x 2.8m	7.6" x 9.2"
Bathroom	1.7m x 2.2m	5.6" x 7.2"





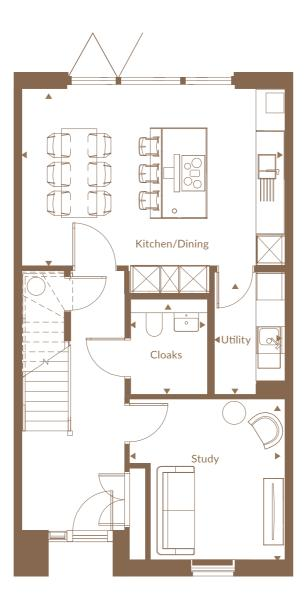
# **ELDER MID**

Five bed townhouse

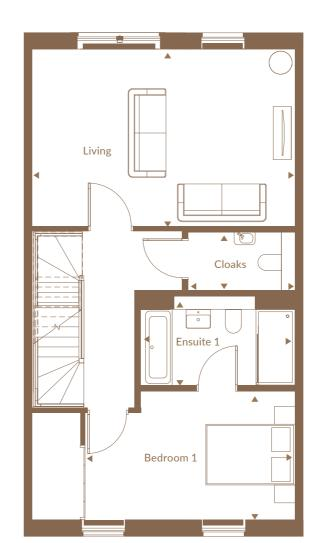
131 / 136 / 140 / 142 / 145 /

152 / 154 / 157 / 160 / 163

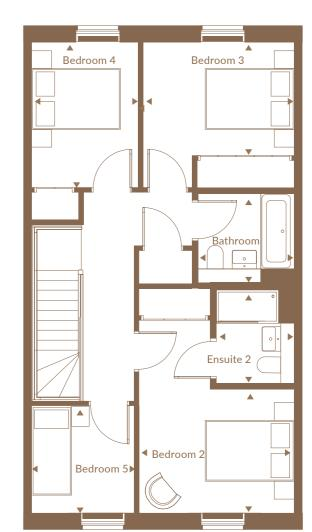
Total Sqft - 2010 sqft



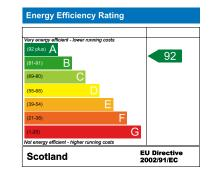
Kitchen/Dining	5.9m x 4.0m	19.4" x 13.1"
Study	3.6m x 3.5m	11.8" x 11.5"
Cloaks	2.0m x 1.7m	6.6" x 5.6"
Utility	2.7m x 1.5m	8.5" x 4.9"



Living	5.9m x 4.0m	19.4" x 13.1"
Bedroom 1	5.9m x 2.8m	19.4" x 9.2"
Ensuite 1	3.4m x 2.0m	11.2" x 6.6"
Cloaks	2.4m x 1.2m	7.9" x 3.9"



Bedroom 2	3.5m x 2.7m	11.5" x 8.9"
Ensuite 2	2m x 1.7m	6.6" x 5.8"
Bedroom 3	3.4m x 2.5m	11.2" x 8.2"
Bedroom 4	3.2m x 2.4m	10.5" x 7.9"
Bedroom 5	2.3m x 2.3m	7.6" x 7.6"
Bathroom	2.1m x 2.0m	6.9" x 6.6"

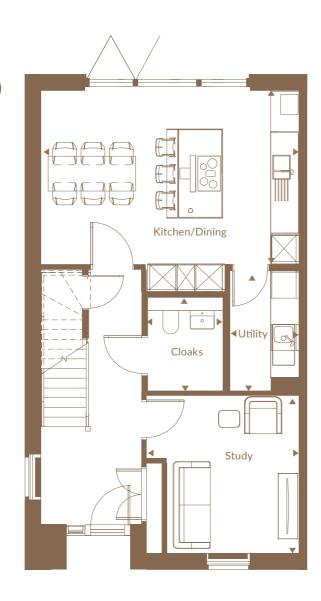




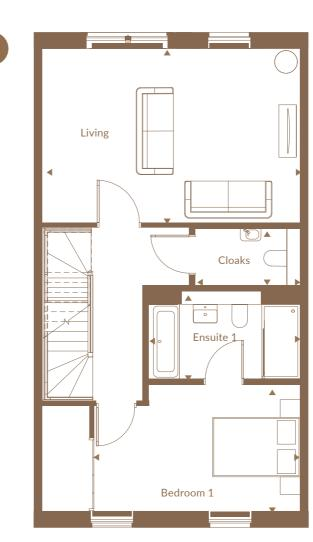
# **ELDER END**

Five bed townhouse

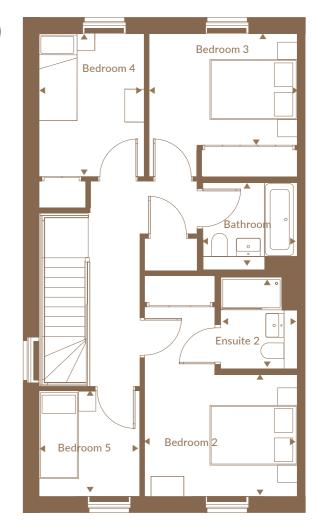
Total Sqft - 2010 sqft



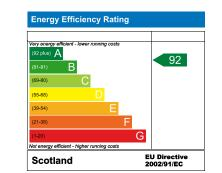
Kitchen/Dining	5.9m x 4.0m	19.4" x 13.1"
Study	3.6m x 3.5m	11.8" x 11.5"
Cloaks	2m x 1.7m	6.6" x 5.6"
Utility	2.7m x 1.5m	8.5" x 4.9"



Living	5.9m x 4.0m	19.4" x 13.1"
Bedroom 1	5.9m x 2.8m	19.4" x 9.2"
Ensuite 1	3.4m x 2m	11.2" x 6.6"
Cloaks	2.4m x 1.2m	7.9" x 3.9"



Bedroom 2	3.5m x 2.7m	11.5" x 8.9"
Ensuite 2	2.0m x 1.7m	6.6" x 5.8"
Bedroom 3	3.4m x 2.5m	11.2 x 8.2"
Bedroom 4	3.2m x 2.4m	10.5" x 7.9"
Bedroom 5	2.3m x 2.3m	7.6" x 7.6"
Bathroom	2.1m x 2.0m	6.9" x 6.6"



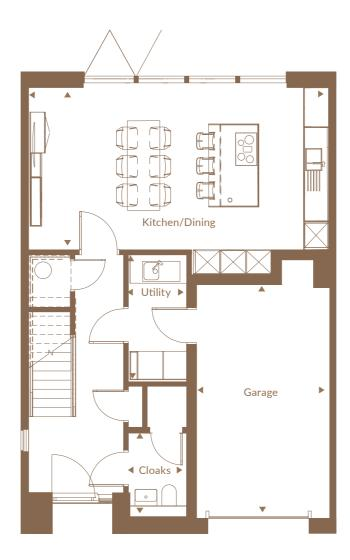


## **RANKINE**

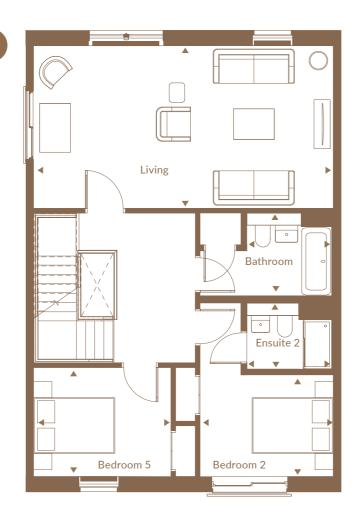
Five bed townhouse

Standard Hand 135 / 151 Reverse Hand 143 / 158 / 159 / 407

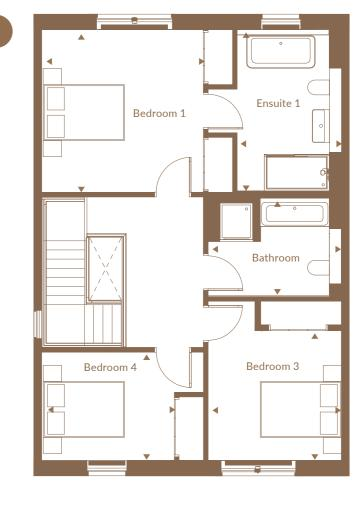
Total Sqft - 2279 sqft



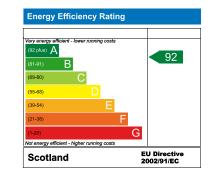
itchen/Dining	7.3m x 3.9m	24" x 12.8"
loaks	2m x 1.4m	6.6" x 4.6"
tility	3.1m x 1.4m	10.2" x 4.6"
arage	5.7m x 3.2m	18.7" x 10.5"



Living	7.3m x 3.9m	24.0" x 12.8"
Bedroom 2	3.2m x 2.5m	10.5" x 8.2"
Ensuite 2	2.0m x 1.6m	6.6" x 5.3"
Bedroom 5	3.3m x 2.6m	10.8" x 8.5"
Bathroom	3.2m x 2.0m	10.5" x 6.6"



Bedroom 1	4.0m x 3.9m	13.1" x 12.8"
Ensuite 1	3.9m x 2.5m	12.8" x 8.2"
Bedroom 3	3.2m x 3.1m	10.5" x 10.2"
Bedroom 4	3.9m x 2.6m	10.8" x 8.5"
Bathroom	3.2m x 2.4m	10.5" x 7.9"



### CHESTNUT COLLECTION SPECIFICATION

### **Townhouses**

#### Kitchens

- Stylish German crafted kitchens by Nolte
- Silestone kitchen worktops with one and a half undermount stainless steel sink
- Quooker Fusion 3-in-1 boiling tap with flexi hose (Rankine only)
- Siemens built-in single oven
- Siemens built-in oven/microwave combination oven (excludes Baird)
- Siemens 5 zone induction hob (Baird only)
- Siemens venting hob (Clancey, Elder Rankine)
- Siemens telescopic extractor (Baird)
- Siemens integrated fridge freezer (Baird, Clancey and Elder)
- Siemens larder fridge and full height freezer (Rankine only)
- Siemens integrated dishwasher
- Siemens warming drawer (Rankine only)
- Nolte LED strip lighting to handle recess
- Under unit LED lighting
- Pop up or backflip sockets with USB as design dictates

#### Wardrobes

• Stylish bi-fold or sliding wardrobe doors with shelves and hanging rail as design dictates

### Utility

- Stylish German crafted kitchen unit by Nolte
- 25mm laminate worktop with upstand
- Stainless steel single bowl sink
- Chrome mixer tap

#### Bathrooms & En-suites

- Contemporary white sanitaryware from the Laufen range
- Contemporary slimline mixer taps to bathrooms
- Under sink Laufen vanity units to main bathroom, en-suite and cloaks
- Choice of tiling from Porcelanosa ranges
- Themostatic shower column with rectangular shower head to en-suites (Baird and Elder)
- Themostatic shower column with rectangular shower to main bathroom and en-suites (Clancey, Rankine)
- Thermostatic combination bath filler and handheld spray to baths
- Full height wall tiling by Porcelanosa to bath, shower enclosure
- Shaver sockets to all bathrooms and en-suites
- Chrome towel warmers to all bathrooms and en-suites
- Fitted mirrors with de-mister pad above wash hand basin in main bathroom and en-suite 1
- Freestanding bath with floor standing bath filler in master en-suite (Rankine only)

### CHESTNUT COLLECTION SPECIFICATION

### **Townhouses**

#### Heating & Electrical

- Underfloor heating system to ground floor
- Traditional radiator system to all other floors including column radiators to halls and lounge
- Master TV media plate in main lounge
- Communal satellite dish to townhouses (connection required)
- Fully wired with CAT 6 cabling to data points in Lounge, Kitchen, Bedroom 1 and Bedroom 5/Study
- Ample power, TV and telephone points throughout
- USBC charging points in selected rooms
- Brushed stainless steel sockets to kitchen white elsewhere
- · Featured downlights to kitchen, bedroom 1, hallway, bathroom and en-suite

#### Decoration

- Pre finished white staircase with in-line glass (Baird, Clancey, Elder and Rankine)
- Glazed Balustrades (Baird, Clancey, Elder, and Rankine)
- Ceiling height on ground floor 2575mm and first and second floors 2375mm.
- Internal walls and ceilings will be finished in covermatt white emulsion
- Pre-finished white pass doors internally
- Contemporary lever style handles
- White matt finish skirting's and facings

#### Security

- Dalziel front entrance door
- Intruder alarm system

- Mains powered smoke detectors
- Battery powered CO<sub>2</sub> detectors
- Motion sensor lighting to front and rear door

#### External Areas

- Pre-wired for future EV charging
- Photovoltic (PV) panels on roof supplying efficient energy
- Aluminium bi-fold doors to Kitchens / Dining
- External tap to rear garden
- External power socket
- Rear garden fencing (heights vary as design dictates)
- NorDan Aluminium clad double glazed windows with timber painted finish internally
- Composite decking to external patio areas
- Monoblock private driveway
- Private gardens

#### Garages

- · Hormann flush garage doors
- Pendant lighting
- Double power sockets

#### Factor

- An annual factors fee will be payable by all residents at Jordanhill Park. Please consult our Sales
  Consultant for full details
- All properties covered by 10 year Q Policy warranty





### **ABOUT CALA**

For almost 150 years, CALA has been a name synonymous with style, elegance and quality. Across the decades we have secured a firm foothold as one of the UK's premier homebuilders. With this highly coveted position comes responsibility, and so we take great pride in providing premium homes in some of the UK's most sought-after areas.

CALA operates nationally through eight regional businesses, three in Scotland covering the principal cities of Edinburgh, Glasgow and Aberdeen, with our Scottish headquarters in Edinburgh, four within the Home Counties, including our southern headquarters at Beaconsfield in Buckinghamshire, and an eighth in the Midlands.

From conservation area to brownfield development, we are driven by new challenges, selecting prime locations in which to build exceptional properties.

IMPORTANT NOTICE TO CUSTOMERS: The Consumer Protection from Unfair Trading Regulations 2008. CALA Homes (West) Limited operate a policy of continual product development and the specifications outlined in this brochure are indicative only. Any alterations to the specifications will be of equal or greater value and CALA reserves the right to implement changes to the specifications without warning. Whilst these particulars are prepared with all due care for the convenience of intending purchasers, the information is intended as a preliminary guide only. As with photographs/illustrations in this brochure, the display material in our customer reception is provided purely as a guide, indicating a typical style of a property. The computer generated images and photographs do not necessarily represent the actual finishings/elevation or treatments, furnishings and fittings at this development. Room measurements are approximate only. Floor plans, dimensions and specifications are correct at the time of print. The illustrated location map is a general guide only. For specific particulars, please speak to a CALA representative at the development for the most up-to-date information. Please note that distances and timings referred to in this brochure are approximate and sourced from Google Maps. For information relating to weather in the area of this development, please refer to the Meteorological Office (www.metoffice.gov.uk). Nothing contained in this brochure shall constitute or form part of any contract. Information contained in this brochure is accurate at the time of going to production 24.11.23. CALA (West) Limited, registered in Scotland company number SC222577. Registered office: Johnstone House, 52-54 Rose Street, Aberdeen AB10 1HA: Agent of CALA Management Limited.

CALA continues to set standards, seeking out new directions in design, incorporating the very latest ideas in architecture and embracing cutting edge innovation. From a one bedroom apartment to a six-bedroom family mansion, we will always apply the same exacting standards of quality, craftsmanship and attention to detail, for which we are renowned.

With highly acclaimed developments throughout the country, CALA takes great care to ensure that we remain sensitive to the areas we develop, taking inspiration from our surroundings and creating properties with both poise and purpose, reflective of local history and habitat. CALA places ultimate emphasis on the needs of our customers, surpassing their expectations, for decades to come.

### Enquire about life at Jordanhill Park

0141 319 8988

Q www.jordanhillpark.com

🔾 jordanhillpark@cala.co.uk



